

```
Date
```

Fixture


Project

Quantity

Thinline DTL Slim Suspended

Features

- Slim sleek minimal design
- Pendant mounting
- Direct/indirect light distribution
- Multiple lengths
- Dry and damp rated for indoor applications
- · Designed and Manufactured in North America
- 5 Year Warranty



Specifications

Construction

Aluminum Extruded Body Cast End Caps with Light Block 1/2" Drop Lens (direct and indirect) Powder Coated Finish

Dimensions

Widths: 1.5" Height: 4.375" Lengths: 2' - 8'

LED

Samsung LM281B Plus Pro, 3-Step MacAdam Binning 4000K - 130 Lm/W 3500K - 98% 3000K - 95% L90>70,000

Lumens/Ft - Direct/Indirect Min: 250 Lm/ft - Max: 1200 Lm/ft

Color Temperature

2700K - 5000K

CRI

80 or 90

Voltage

120/277V or 347V

Driver 0-10V Dimming down to 1%

Lens 1/2" Frosted Drop Lens

Accessories Emergency Battery (4' and up only)

Mounting

Aircraft Cable (10' std), T-Bar Clip Note: For indirect distribution, mount at a minimum distance of 3ft from the ceiling

Wiring

5 Wire 6 Wire (emergency battery option only)

Finishes

Black - RAL 9004, Grey - RAL 7046, White - RAL 9003 Custom RAL finishes available

Certifications

cULus

Not all products are qualified on the DLC QPL. To view our DLC qualified products, please consult the DLC qualified products list at www.designlights.org/qpl.



delviro energy | ©delviro energy All Rights Reserved

delviro.com | 1.877.502.3434 | info@delviro.com Specifications subject to change without notice. Custom fixtures cannot be returned. For the latest product information please visit www.delviro.com



Ordering Guide

Sample Configuration: DTL SLIM - 1.5 - 8 - D/I 250 - 80 - 4K - U - FR - BLK - AC - DIMOFF - N - 5 WIRE - CL - 6 - WH

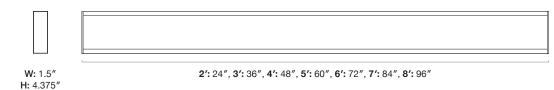
DTL SLIM	1.5							FR			
Model	Width	Length	Direct/Indirect Lm/Ft	CRI		Color Temp	Voltage	Lens		Finish	Mounting
DIMOFF											
Driver	Accessories	Wiring	Wire Color Wire Length		ngth	Canopy Finish					
Model	Width	Length	Direct/Indirect Lm/Ft			CRI	Color Temp	Voltage		Lens	
DTL SLIM	1.5	2 3 4 5 6 7 8	D/I 250 (min) - D/I 1200 (max)			80 90	27K - 2700K 3K - 3000K 35K - 3500K 4K - 4000K 5K - 5000K	U - 120/277V H - 347V		FR - Frost indirect)	ed (direct/
Finish Mounting			Driver)r			Accessories		
BLK - Black Optional GRY - Grey STB - 15/ CU - Custom Note: For Note: For Note: For			e T. Por Olin No			IMOFF - 0-10V Dimming down to 1% ote: - Up to 4Ft, one driver - same utput for direct and indirect			 N - None Optional EM - Emergency Battery Note: EM - Emergency Battery minimum length is 4' 		
Wiring			Wire Color	Wire Length		Canopy Finish					
5 WIRE - 5 Wire			CL - Clear	Length		WH - White					

winng	wire Color	wire Length	Canopy Finish	
5 WIRE - 5 Wire Optional 6 WIRE - 6 Wire - Emergency Battery Option (black color only)	CL - Clear Optional B - Black W - White	Length 6' Standard	WH - White BLK - Black CU - Custom Note: Please contact factory for custom finishes	

delviro energy | ©delviro energy All Rights Reserved

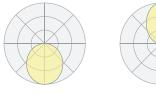


Dimensions



Distribution/Lens Options

Direct/Indirect Distribution

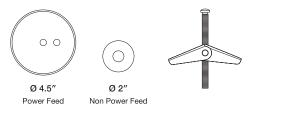


Lambertian Direct: Frosted Flat Lens



Lens

Mounting Options



Aircraft Cable Canopy / Drywall Anchor

T-Grid T-Bar Caddy Clip (option)

Mounting - Hanging Points



2': 25", 3': 37", 4': 49", 5': 61", 6': 73", 7': 85", 8': 97"

delviro energy | ©delviro energy All Rights Reserved

delviro.com | 1.877.502.3434 | info@delviro.com

Specifications subject to change without notice. Custom fixtures cannot be returned. For the latest product information please visit www.delviro.com



Finish Options

Standard Finishes



Custom Finishes



Please contact factory for additional and custom Finishes

Canopy Finishes



delviro energy | ©delviro energy All Rights Reserved